

# Daily Derivatives & Market Report

#### **CONTENTS**

Page No.	Particulars
2	Market Summary
3	Nifty Futures – Derivatives Snap
4	Bank Nifty Futures – Derivatives Snap
5	Activity in Nifty Options
6	What do Nifty Technical suggest
7	Derivative Analysis
8	Disclaimer

# Index Trend Analysis

Pivot(Daily)	Close	S2	<b>S</b> 1	Pivot	R1	R2	Daily	Weekly	Monthly
Nifty	11008	10741	10875	10955	11089	11169	Sell	Neutral	Neutral
Sensex	36526	35712	36119	36368	36775	37024	Sell	Neutral	Neutral
Nifty Futures	11072	10774	10923	11007	11155	11239	Sell	Neutral	Neutral
Bank Nifty	25367	24458	24912	25162	25617	25867	Sell	Neutral	Neutral
CNX IT	16214	15699	15956	16119	16377	16540	Buy	Buy	Buy
CNX Midcap	17285	16463	16874	17093	17505	17724	Sell	Sell	Neutral
CNX Small Cap	6167	5852	6009	6094	6252	6337	Sell	Sell	Neutral

Monday, October 01, 2018



### Market Summary

Domestic Indices	Close	Points	% Chg
SENSEX	36526.1	299.0	0.8
NIFTY	11008.3	77.9	0.7
MIDCAP	14840.7	77.5	0.5
SMLCAP	14395.2	-35.5	-0.3
BSEFMC	11557.9	55.2	0.5
AUTO	21638.6	162.0	0.8
POWER	1964.8	35.3	1.8
REALTY	1678.4	-24.5	-1.4
BSE IT	16007.5	378.6	2.4
BANKEX	28270.2	278.0	1.0
OILGAS	14793.5	-61.9	-0.4
METAL	13459.2	180.4	1.4

Currency Futures	Close	Pre. Pts	% Chg
29-Oct-18 EUR-INR	85.10	84.41	0.81
29-Oct-18 USD-INR	73.16	72.72	0.60
29-Oct-18 GBP-INR	95.54	94.99	0.58
29-Oct-18 JPY-INR	64.30	64.27	0.06

Advance/ Decline	Adv	Dec	Un Ch.
NSE	712	1139	92
BSE	1005	1664	186

FII/DII Capital Mkt*	Buy	Sell	Net
FII	5687	7529	(1841)
DII	4948	3143	1804

\*NOTE: - FII AND DII data figure is provisional

#### Market Commentary

Snapping three days of losing streak, Indian equity benchmarks ended the Monday's trade in green terrain with frontline gauges reclaiming their crucial 36,500 (Sensex) and 11,000 (Nifty) levels. After a weak start, the key indices remained lackluster for the most part of the trading session, impacted by India Meteorological Department's (IMD) report stating that at the end of the four-month-long monsoon season this year, the rainfall recorded in the country as a whole has remained 9% short of the normal mark. Domestic sentiments were also pessimistic with the RBI's report stating that India's external debt declined 2.8% to \$514.4 billion at June-end over the previous quarter on account of a decrease in commercial borrowings, short-term debt and non-resident Indian (NRI) deposits. Some concerns also came with a report that overseas investors pulled out a massive Rs 21,000 crore (\$3 billion) from the capital markets in September, making it the steepest outflow in four months, on widening current account deficit amid global trade tensions.

On the global front, European markets were trading in green, despite Eurozone inflation accelerated in September on food and energy prices. As per flash data from Eurostat, inflation rose marginally to 2.1%, in line with expectations, from 2% a month ago. Asian markets ended mixed, as trade tensions lingered and two gauges of activity in China's manufacturing sector worsened in September, raising concerns about the demand outlook.

## Market Turnover & FII Derivative Data

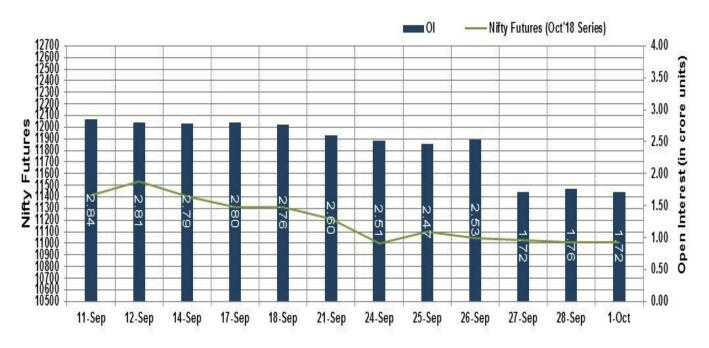
Market TO	Current	Previous	Net%
BSE CASH	3495	3639	(4)
NSE CASH	38663	45131	(14)
NSE FO	774323	714419	8

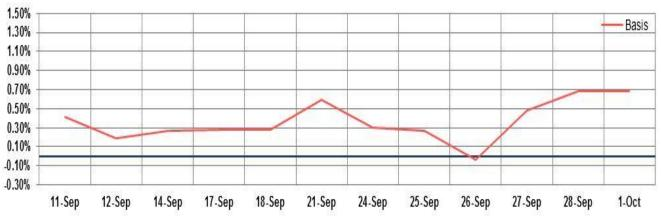
FII Derivatives	Buy	Sell	Net
Ind. Futures	4317	4308	9
Ind. Options	109802	107840	1962
Stk. Futures	16484	16068	417
Stk. Options	6006	6070	(64)

Monday, October 01, 2018



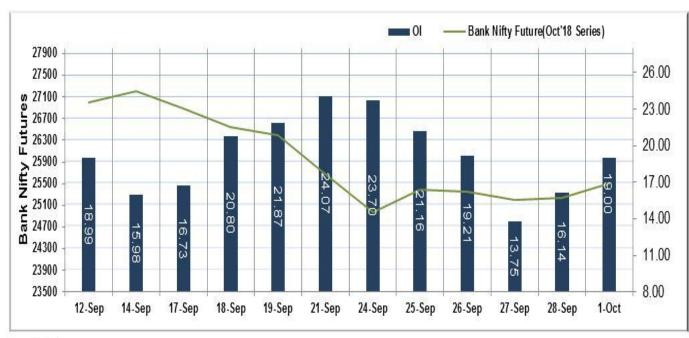
# Nifty Futures

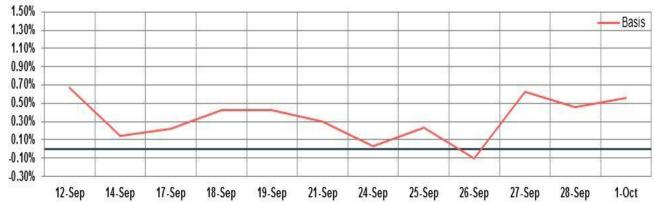






# Bank Nifty Futures





Monday, October 01, 2018 4



## Nifty Options



Note – Change in OI of Nifty Options refers to change from previous trading day Source-NSE, SIHL Derivatives Research (Institutional Equities)

- → Among Nifty calls 11,200 SP from the Oct month expiry was the most active call with a reduction of 0.18 million in open interest.
- → Among Nifty puts, 10,800 SP from the Oct month expiry was the most active put with an addition of 0.36 million open interests.
- $\rightarrow$  The maximum OI outstanding for Calls was at 11,200 SP (2.25mn) and that for Puts was at 10,800 SP (3.19mn)

Monday, October 01, 2018 5



# Nifty Technical & Indices Levels



Nifty Cash prices have settled at 11008.3 up by 0.71 percent from the previous close. On the upper side it has resistance of 11050 and 11100 levels, while lower side it has support of 10950 and 10900 levels. Intraday traders should be cautious and take position accordingly.

Monday, October 01, 2018 6



Fresh Longs ↑ Open Interest ↑ Pr					
Script	Prev. OI	Cur. OI	% Chg. OI	LTP	Price % Chg
CANFINHOME	4,395,000	5,440,000	23.78	262.95	10.09
INFRATEL	4,326,500	4,923,200	13.79	268.35	1.71
MINDTREE	3,687,600	4,098,000	11.13	1075.65	3.81
DIVISLAB	2,251,200	2,496,000	10.87	1324.90	0.57
Short-Covering <b>◆</b> Open Interest	Price				
Script	Prev. OI	Cur. OI	% Chg. OI	LTP	Price % Chg
PTC	11,120,000	10,392,000	-6.55	71.65	7.10
ORIENTBANK	12,564,000	11,712,000	-6.78	64.90	5.10
RAMCOCEM	743,200	682,400	-8.18	656.60	2.52
CHOLAFIN	936,500	857,000	-8.49	1235.75	5.69
Fresh Shorts ↑ Open Interest ↓ P	rice				
Script	Prev. OI	Cur. OI	% Chg. OI	LTP	Price % Chg
INDUSINDBK	5,301,900	6,408,600	20.87	1655.80	-2.23
DLF	27,965,000	32,492,500	16.19	159.65	-2.24
MRPL	4,936,500	5,679,000	15.04	70.10	-3.04
PEL	3,317,772	3,772,282	13.70	2278.40	-1.41
Long Unwinding → Open Interest	<b>↓</b> Price				
Script	Prev. OI	Cur. OI	% Chg. OI	LTP	Price % Chg
SRTRANSFIN	4,848,000	4,790,400	-1.19	1145.95	-1.77
BERGEPAINT	1,922,800	1,889,800	-1.72	286.90	-1.38
UBL	1,620,500	1,591,800	-1.77	1337.55	-1.96
MGL	2,310,000	2,262,600	-2.05	816.00	-0.33



#### Disclaimer:

The Information provided by SMS or in newsletter or in any document has been prepared by Shah Investor's Home Ltd (SIHL). The Information provided by SMS or in newsletter does not constitute an offer or solicitation for the purchase or sale of any financial instrument or as an official confirmation of any transaction. The information contained herein is from publicly available data or other sources believed to be reliable, but we do not represent that it is accurate or complete and it should not be relied on as such. SIHL or any of its affiliates/ group companies shall not be in any way responsible for any loss or damage that may arise to any person from any inadvertent error in the information contained in this report or SMS. This Information provided by SMS, reports or in newsletter is provided for assistance only and is not intended to be and must not alone be taken as the basis for an investment decision. The user assumes the entire risk of any use made of this information. Each recipient of this Information provided by SMS, report or in newsletter should make such investigation as it deems necessary to arrive at an independent evaluation of an investment in the securities of companies referred to in this information provided by SMS, report or in newsletter (including the merits and risks involved), and should consult his own advisors to determine the merits and risks of such investment. The investment discussed or views expressed may not be suitable for all investors. This information is strictly confidential and is being furnished to you solely for your information.

The information should not be reproduced or redistributed or passed on directly or indirectly in any form to any other person or published, copied, in whole or in part, for any purpose. The information provided by report or SMS is not directed or intended for distribution to, or use by, any person or entity who is a citizen or resident of or located in any locality, state, country or other jurisdiction, where such distribution, publication, availability or use would be contrary to law, regulation or which would subject SIHL and affiliates/ group companies to any registration or licensing requirements within such jurisdiction. The distribution of this Information provided by SMS or in newsletter in certain jurisdictions may be restricted by law, and persons in whose possession this Information provided by SMS or in newsletter comes, should inform themselves about and observe, any such restrictions. The information given or Information provided by SMS, report or in newsletter is as of the date of the issue date of report or the date on which SMS provided and there can be no assurance that future results or events will be consistent with this information. This information is subject to change without any prior notice. SIHL reserves the right to make modifications and alterations to this statement as may be required from time to time. However, SIHL is under no obligation to update or keep the information current.

Nevertheless, SIHL is committed to providing independent and transparent recommendation to its client and would be happy to provide any information in response to specific client queries. Neither SIHL nor any of its affiliates, group companies, directors, employees, agents or representatives shall be liable for any damages whether direct, indirect, special or consequential including lost revenue or lost profits that may arise from or in connection with the use of the information. Past performance is not necessarily a guide to future performance. The disclosures of interest statements incorporated in the Information provided by SMS, report or in newsletter are provided solely to enhance the transparency and should not be treated as endorsement of the views expressed in the report. The analyst for this report certifies that all of the views expressed in this report accurately reflect his or her personal views about the subject company or companies and its or their securities, and no part of his or her compensation was, is or will be, directly or indirectly related to specific recommendations or views expressed in this report.

#### About Us:

Shah Investor's Home Ltd (SIHL) is an ISO 9001:2008 Certified financial Services Company established in 1994 at Ahmadabad, Gujarat. Customer satisfaction is guaranteed through our diversified product portfolio, professional management and customer first attitude. SIHL was the first broking house in Gujarat with membership in National Securities Depository Ltd (NSDL) and was the first broking name providing services in NSE F&O in Ahmedabad. Today, SIHL ranks among the top most players in Gujarat in retail stock broking area with 45 branches, 350 franchisee across India and providing service to more than 1,25,000 clients.

Monday, October 01, 2018